

LIFELONG MEDICAL CARE SERVICES AT A GLANCE Health Center Patient Demographics

Mission Statement:

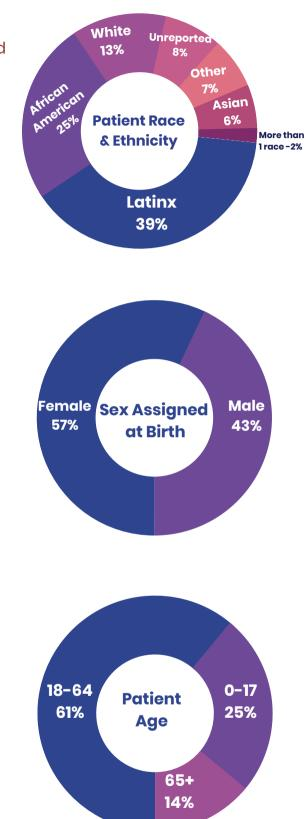
LifeLong Medical Care provides high-quality health, dental, and social services to underserved people of all ages; creates models of care for the elderly, people with disabilities and families; and advocates for continuous improvements in the health of our communities.

Mental Health Hypertension Diabetes Asthma COVID-19 HIV 0 5,000 10,000 15,000 20,000

57,082 Patients Served in 2022







LlfeLong Medical Care is a member of the Alameda Health Consortium and Community Health Center Network

Administrative Offices 2344 6th Street Berkeley, CA 94710 510.981.4100 lifelongmedical.org

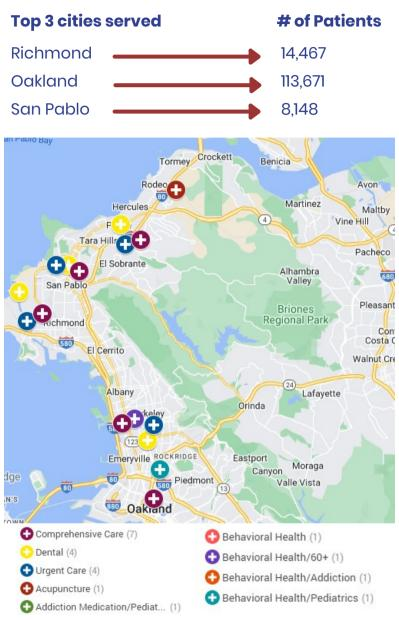


LIFELONG MEDICAL CARE SERVICES AT A GLANCE

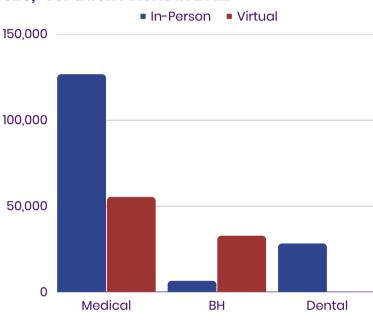
Health Center Patient Demographics

Visits:

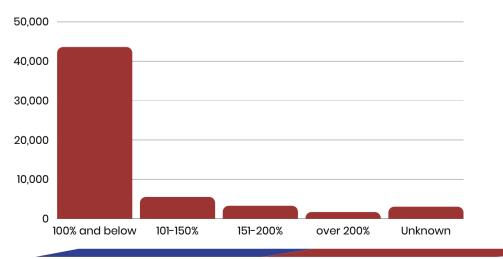
In 2022 LifeLong Medical Care provided more than 326,000 patient visits. Many of these visits addressed complex medical and behavioral needs, with patients accessing care an average of 5 visits in the year for a range of services, including: medical, dental, mental health, community health education and other patient services, both in clinic and virtually.

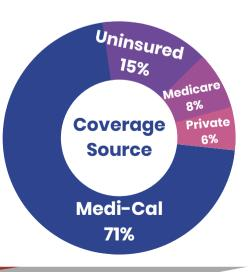






Income as Percent of Poverty Guidelines





Administrative Offices 2344 6th Street Berkeley, CA 94710 lifelongmedical.org